

CREDIT OPINION

25 April 2024

Update



RATINGS

Advanzia Bank S.A.

Domicile	Luxembourg
Long Term CRR	Baa2
Туре	LT Counterparty Risk Rating - Fgn Curr
Outlook	Not Assigned
Long Term Debt	Baa3
Туре	Senior Unsecured - Dom Curr
Outlook	Stable
Long Term Deposit	Baa3
Туре	LT Bank Deposits - Fgn Curr
Outlook	Stable

Please see the <u>ratings section</u> at the end of this report for more information. The ratings and outlook shown reflect information as of the publication date.

Contacts

Guillaume Lucien- +33.1.5330.3350

Baugas VP-Senior Analyst

guillaume.lucien-baugas@moodys.com

Malik Bendib +33.1.5330.3446 Sr Ratings Associate

malik.bendib@moodys.com

Olivier Panis +33.1.5330.5987

Senior Vice President olivier.panis@moodys.com

Alain Laurin +33.1.5330.1059

Associate Managing Director alain.laurin@moodys.com

Advanzia Bank S.A.

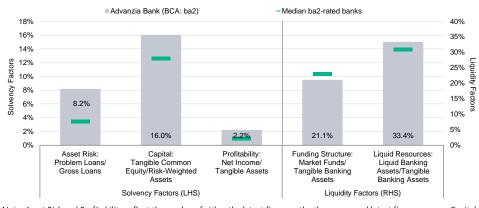
Update following rating upgrade

Summary

Advanzia Bank S.A.'s (Advanzia) deposit and issuer ratings of Baa3 result from (1) the bank's Baseline Credit Assessment (BCA) of ba2, (2) the application of our Advanced Loss Given Failure (LGF) analysis, resulting in a very low loss given failure and a two-notch uplift for deposit and senior unsecured ratings and (3) a low probability of government support, resulting in no uplift. The outlook on the deposit and issuer ratings is stable.

Advanzia's BCA of ba2 reflects (1) the bank's very high asset risk incurred through its unsecured consumer lending activities pursued in Western Europe, primarily in Germany, since its foundation in 2005, (2) its very high profitability resulting from high-margin revolving credits, providing good coverage of loan-loss charges, (3) its limited risk-weighted capitalisation buffer above regulatory minima, reflecting high loan growth and dividend payouts, (4) its funding profile dependent on price-sensitive online saving deposits which the bank wants to gradually diversify into more stable, albeit confidence-sensitive, market funding instruments, (5) its adequate liquidity and (6) elevated regulatory risks on consumer lending activities, especially as the bank is exclusively focused on these activities.

Exhibit 1
Rating Scorecard - Key financial ratios



Note: Asset Risk and Profitability reflect the weaker of either the latest figure or the three-year and latest figure average. Capital is the latest reported figure. Funding Structure and Liquid Resources reflect the latest fiscal year-end figures.

Source: Moody's Financial Metrics

Credit strengths

- » Established presence and track record in Germany
- » Strong profitability driven by very high net interest margins and very good operating efficiency, which allows solid coverage of loanloss charges
- » Adequate capitalisation, supported by strong earnings generation, despite modest buffers above regulatory minima
- » Ample liquidity bringing comfort against deposit outflows and drawings on revolving credit limits

Credit challenges

- » Very high asset risk linked to unsecured credit card lending, albeit highly granular, unseasoned portfolios in some new markets, and challenges due to economic weakness
- » Increase in funding cost pressuring net interest margins
- » High albeit decreasing dependence on online saving deposits for funding
- » Elevated business risk linked to possibly evolving regulatory landscape

Rating outlook

The stable outlook on Advanzia's long-term deposit, issuer and senior unsecured debt ratings reflects our view that the bank will be able to maintain an adequate credit profile over the outlook horizon thanks to the very high profitability of its lending activities, despite a significant likelihood of negative developments on net interest margins and loan-loss charges.

Factors that could lead to an upgrade

» Although unlikely at present given the unfavourable economic environment, we could upgrade the BCA if Advanzia decided to substantially increase its capitalisation buffers, while preserving its profitability and risk profile.

Factors that could lead to a downgrade

- » We could downgrade the BCA and ratings as a result of a significant deterioration in asset quality impacting profitability and capitalisation. In addition, a downgrade could also occur if net interest margins and profitability were to substantially decrease.
- » Although unlikely viewing today's upgrade, Advanzia's long-term deposit and senior unsecured debt ratings could also be downgraded as a result of an increase in loss given failure, should these instruments benefit from lower subordination and instrument volume than is currently the case.

This publication does not announce a credit rating action. For any credit ratings referenced in this publication, please see the issuer/deal page on https://ratings.moodys.com for the most updated credit rating action information and rating history.

Key Indicators

Exhibit 2
Advanzia Bank S.A. (Unconsolidated Financials) [1]

-	12-23 ²	12-22 ²	12-21 ²	12-20 ²	12-19 ²	CAGR/Avg.3
Total Assets (EUR Million)	4,155.6	3,248.4	3,126.1	2,649.9	2,548.4	13.0 ⁴
Total Assets (USD Million)	4,590.5	3,466.9	3,542.2	3,242.3	2,860.6	12.6 ⁴
Tangible Common Equity (EUR Million)	363.2	265.9	297.8	254.5	177.7	19.6 ⁴
Tangible Common Equity (USD Million)	401.2	283.7	337.4	311.4	199.5	19.1 ⁴
Problem Loans / Gross Loans (%)	7.8	7.3	9.4	11.1	6.8	8.5 ⁵
Tangible Common Equity / Risk Weighted Assets (%)	16.0	13.5	17.3	17.0	13.0	15.4 ⁶
Problem Loans / (Tangible Common Equity + Loan Loss Reserve) (%)	38.1	40.8	45.2	53.1	43.3	44.1 ⁵
Net Interest Margin (%)	9.8	10.7	10.2	10.3	9.6	10.1 ⁵
PPI / Average RWA (%)	13.2	14.3	14.0	13.5	12.7	13.6 ⁶
Net Income / Tangible Assets (%)	2.2	3.6	3.8	3.8	2.9	3.3 ⁵
Cost / Income Ratio (%)	34.8	33.8	33.3	36.2	36.3	34.9 ⁵
Market Funds / Tangible Banking Assets (%)	21.1	14.3	13.7	8.0	9.0	13.2 ⁵
Liquid Banking Assets / Tangible Banking Assets (%)	33.4	26.6	33.6	31.9	34.5	32.0 ⁵
Gross Loans / Due to Customers (%)	109.6	107.7	99.3	92.3	85.7	98.9 ⁵

^[1] All figures and ratios are adjusted using Moody's standard adjustments. [2] Basel III - fully loaded or transitional phase-in; IFRS. [3] May include rounding differences because of the scale of reported amounts. [4] Compound annual growth rate (%) based on the periods for the latest accounting regime. [5] Simple average of periods for the latest accounting regime. [6] Simple average of Basel III periods.

Sources: Moody's Ratings and company filings

Profile

Advanzia Bank S.A. (Advanzia) is a Luxembourg-based digital bank founded in 2005, which specializes in consumer credit through the issuance of credit cards to customers in Germany (around 83% of gross loans to retail customers), Luxembourg, France, Austria, Spain and Italy. Advanzia had gross outstanding loans of €3 billion (including Professional Card Services for private banks) as of end-December 2023, representing the loan balances of approximately 2.6 million credit card customers. Advanzia is largely funded through deposits, which amounted to €2.7 billion at end-December 2023, raised through approximately 59,000 private individuals essentially based in Germany.

In addition to Advanzia's own-branded credit cards issued to private customers, the bank's operations are supported by over 190 business partnerships for co-branded credit card programs and by card issuing services¹ to above 90 partner banks under white label. In this PCS business line, Advanzia is the lender but does not bear the credit risk of the end-customer using the card. The bank promotes its own branded Mastercard Gold credit cards through online marketing channels and distributes its white-labelled and co-branded credit cards via business partner networks.

Advanzia is an independent bank, with a limited number of private investors. The Norway-based Kistefos Group, a private investment company, has been the controlling shareholder since 2006 and currently holds 60.3% of the issued shares.

Detailed credit considerations

Elevated problem loans and cost of risk reflect very high inherent credit risk of credit card revolving credits

Advanzia's asset risk is very high, reflecting the risk characteristics of unsecured credit card lending, which we view as prone to high levels of impairment in economic downturns. The bank's problem loan ratio excluding PCS was 7.8% at year-end 2023. Nonetheless, this ratio is not fully reflective of asset risks because problem loans are regularly sold or written off, hence deflating it.

Most problem loans are outsourced to external debt collection agencies after 90 days past-due (60 days in France) with legal claim entitlements lasting up to 30 years in Germany. Advanzia does not engage in partial repayment plans with defaulted customers and internal forbearance is rare. The bank also regularly sells problem loans to institutional investors via two processes, (1) aged collection portfolios or (2) agreements to sell future collection cases on a monthly basis.

In May 2023, Advanzia signed an agreement with a German debt collection agency named Hoist Finance for a duration of one year, by which it is selling around 40% of the new German problem loans while other claims are serviced through external debt collection agencies. We expect future NPL sales could become more costly considering the weak economic environment.

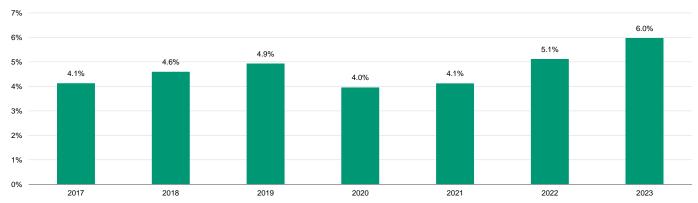
Advanzia's cost of risk was 6% of average credit card loans in 2023, which is reflective of the risky nature of credit card revolvers. The average cost of risk between 2019 and 2023 was very high at 4.8% annually. Credit card fraud represented between 1% and 5% of the loan losses during this period.

- » In Germany, the bank has a long experience in managing consumer loan portfolios and its cost of risk is pretty stable, albeit high. Advanzia's underwriting practices strongly benefit from the buildup of long track records and the testing and fine-tuning of credit risk models over long periods. Hence, the cost of risk is usually more elevated and volatile in countries where the risk is less seasoned.
- » In France, the bank has difficulties to optimize the risk-reward balance of its lending operations, a situation that is largely due to the legal constraints contained in the law known as the "Lagarde legislation". This led to much higher cost of risk in this country and the bank significantly reduced its loan origination in the country.
- » In Italy and Spain, the bank reported very high levels of loan-loss charges, both countries being still in their launching phase, but it decided to limit growth there until models are more seasoned.

Exhibit 3

Advanzia's cost of risk is structurally high

Loan-loss charges in percentage of average gross customer loans



Sources: Company reports and Moody's Ratings

Although asset risk is very high, it is also very granular. The average loan size was reported to be only around €1,800 euros in 2023. The initial credit limit for a new client has historically been €1,000-€1,500 with a maximum of €3,000. After a few months, the limit increases if no credit event is reported. On average, credit limits are €4,500 with a cap of €10,000. Hence, the 20 largest problem loans, including accrued interest, accounted for only €222,000 at year-end 2023. In addition, stage 3 loans were more than fully covered (105%) by provisions at year-end 2023.

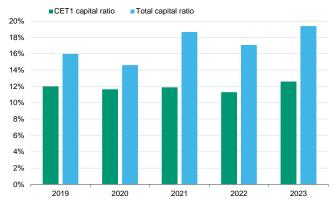
We expect the current economic weakness in Germany to weigh on the bank's cost of risk going forward while the expansion in Spain and Italy, will typically result into higher loan-loss charges, as risk models are not seasoned in the first few years. Recovery rates on recent vintages appears lower than in the past. We also expect a higher stock of NPL compared with recent years due to less NPL sales under the new agreement with a debt collection agency.

Our assigned Asset Risk score of b3 is adjusted down by four notches to reflect high non-performing loan formation, partly hidden by sales and write-offs.

Capitalisation is supported by high earnings generation, but offers only modest buffers above regulatory minima

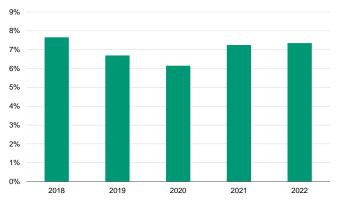
The bank's Common Equity Tier 1 (CET1) ratio was 12.6% excluding interim profits (15.6% including interim profits) at end-December 2023 (Exhibit 4). This was modestly above the EU's Supervisory Review and Evaluation Process (SREP) CET1 minimum of 10.5%, including countercyclical buffer. Similarly, the bank's total capital, including Additional Tier 1 (AT1) and Tier 2 debt, was 19.4% excluding interim profits (22.4% including interim profits) against the SREP requirement for total capital of 16.2%.

Exhibit 4
The bank retains modest capital buffers above regulatory minima
Regulatory capital ratios (in percentage terms)



Sources: Company reports and Moody's Ratings

Exhibit 5
Leverage ratio remains high
Regulatory Tier 1 leverage ratio (in percentage terms)



Sources: Company reports and Moody's Ratings

The cushion above the regulatory minima has been constrained by the bank's significant loan growth (15% per year on average during the period 2020-2023 for retail loans) and the modest earnings retention. The dividend payout ratio was around 80% in 2020 and 2021, 51% in 2022 and 55% in 2023. Most excess cash versus Advanzia's target buffer over regulatory minima is therefore upstreamed to the shareholders and earnings retention is minimal.

Nonetheless, Advanzia's very high return on equity (31% on average in the last three years) enables the bank to accrue capital quickly. In addition, Advanzia can also moderate quickly its loan-loss charges by reducing its loan origination, given that most losses occur at a very early stage of the loan life. The capacity to slow down loan origination also provides Advanzia with some flexibility on customer acquisition costs.

The bank uses the standardized approach for the calculation of risk weights, which are fixed at 75% for performing loans and 100% for the portion net of provisions of non-performing loans. These high risk weights coupled with the SREP requirements result in relatively high capital requirements.

Our assigned Capital score of ba1 is adjusted down to reflect the tightly managed capital buffer over regulatory minima despite high asset risks.

Profitability and efficiency are strong, driven by very high net interest margins

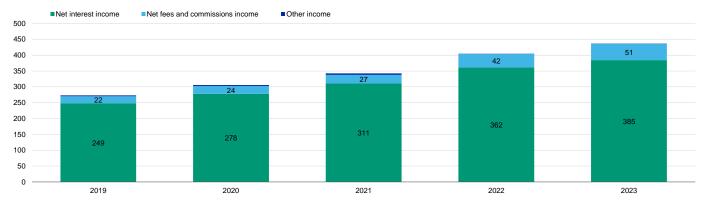
Advanzia reports strong profitability and efficiency metrics thanks to the very high interest rates charged to its credit card borrowers (Exhibit 6). Net income was 2.2% of tangible assets in 2023, below 2022 levels (3.6%). These profits are largely driven by very high net interest margins, which were reported to be 14% on the retail customers loan book in 2023.

The bank's strong presence in Germany dating 2006, accounted for 83% of its €2.9 billion of gross loans to retail credit card customers at year-end 2023, with a market share of approximately 24% of issued cards. This portfolio is a stable anchor for the bank's profitability. Advanzia has a long track record of highly profitable growth in this country. Lending activities in France, starting in 2012, are much smaller and have given mixed results in a business where risk models and the need to build long track records of asset performance are key. The bank started its lending activities in Austria in 2015. The lending activities in Spain and Italy were only launched in 2019 and 2021, respectively, and growth in these countries was slowed down by the bank as of the second half of 2023 until risk models are more refined, in view of initial losses.

Exhibit 6

Net interest income is the main driver of Advanzia's revenue

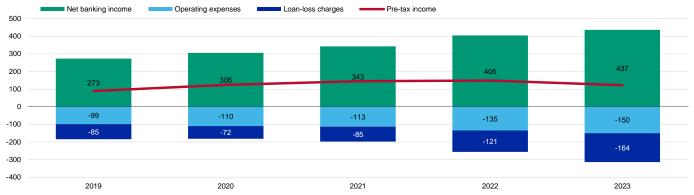
Breakdown of net banking income in € million



Sources: Company reports and Moody's Ratings

The bank's net interest margins amply cover operating expenses, resulting into strong operating efficiency as shown by its low cost-to-income ratio of 34% in 2023 (including client acquisition costs). Costs incurred for the acquisition of new clients amounted to 35% of operating expenses during the same year. These expenses can be rapidly cut to protect profitability in a severe downturn scenario. High operating profits are necessary to cover high loan-loss charges, which represented 57% of operating profits in 2023 and 45% in 2022.

Exhibit 7
Rising impairment charges strain pre-tax income
Breakdown of pre-tax income in € million



Sources: Company reports and Moody's Ratings

The bank's in-force credit cards are spread among customers with three differing profitability profiles: (1) The "transactors", who use the credit cards for purchases but repay their whole balance before month-end and therefore before accruing interests, are relatively neutral for the overall profits of the bank; (2) the "borrowers", or revolving users, bring most of the profits as they are charged very high interest rates; and (3) the "inactive customers" are a cost for the bank but represent potential revenue in the future. The aim of the bank is to increase the number of borrowers and their share of wallet. In addition, Advanzia aims to increase commissions thanks to insurance fees, membership fees, interchange, ATM fees, forex fees and data monetisation, as net fee and commission income represented only 12% of net banking income in 2023.

We believe that a major business risk for the bank and its profitability is regulatory risk which can involve the establishment of interest rate caps. Although the revision of the European Union's Consumer Credit Directive (CCD) did not established EU-wide caps, interest rate caps could still be put into force at local levels, which would significantly impact the profitability of Advanzia's activities. Previous instances of such caps can be found in France, where the bank's business has a much less favourable risk-reward profile and is slowing down loan growth as a result.

Going forward, profitability should remain high, but profit margins will remain under pressure. We expect the bank's funding costs to increase given the recent issuance of debt securities, which should nonetheless be largely offset by the repricing of its loans to existing customers in Germany. In addition, sluggish macroeconomic conditions will likely keep loan-loss charges high.

Our assigned Profitability score of a2 is adjusted down by three notches to reflect inherent earnings volatility, upcoming margin pressure and high regulatory risk on earnings prospects.

The funding profile has been historically stable thanks to granular online saving deposits and a low reliance on wholesale markets

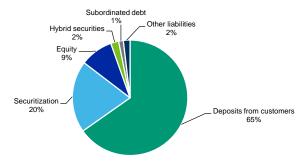
The funding profile has been historically stable thanks to granular online saving deposits and a low reliance on wholesale markets. Advanzia finances its credit card lending activities essentially through retail saving deposits raised online, which proved to be a relatively stable and flexible source of funding historically even if they are on-demand deposits.

Saving deposits represented 65% of total funding (including shareholders' equity) at year-end 2023, the remainder being mostly provided by securitization (20%) and common equity (9%). The bank also has a €25 million senior secured multicurrency overdraft facility, which is usually only partially drawn for hedging purposes.

Exhibit 8

Advanzia is essentially funded through customer deposits

Breakdown of liabilities and shareholder's equity



Sources: Company reports and Moody's Ratings

The bank issued an inaugural securitization in 2021 as part of its objective to reduce its reliance on saving deposits. Although deposits will remain the principal source of funding, the goal is to have a better balance between deposits, securitization and senior unsecured funding. Advanzia made further progress on funding diversification in April 2024 through the inaugural issuance of €200 million senior unsecured debt. Market funding, which represented 21% of tangible banking assets at year-end 2023, will therefore progressively increase.

We view positively the ongoing plan of the bank to diversify and lengthen its funding sources away from competitive and price-sensitive online deposits. Saving deposits raised online with individuals who are not captive clients of the bank are more volatile than traditional retail bank deposits, being subject to uncertain inflows linked to the success of a campaign to attract deposits or sudden outflows due to changes in interest rates paid by competitors. In addition, the deposits raised by Advanzia are sight deposits, which can be withdrawn instantaneously by depositors. Nonetheless, saving deposits were to a large extent raised in Germany (96%) and were around 90% covered by national deposit guarantee schemes at year-end 2023, which offers some degree of comfort on their stability.

The bank reported a regulatory net stable funding ratio of 214% at year-end 2023.

Our assigned Funding Structure score of ba2 is adjusted down by four notches to reflect the nature of deposits raised by the bank and the limited track record of market access.

Ample liquidity allows good comfort against deposit outflows and drawings on revolving credit limits

The bank maintains ample liquidity on its balance sheet, which we view as adequate to its funding profile. Liquid assets of €1.4 billion, consisting of cash at central banks, nostro bank accounts and loans to financial institutions, represented 33% of tangible assets and 51% of deposits at year-end 2023, offering good security against deposit outflows and unexpected client drawdowns on unused credit card limits.

The bank also needs large liquidity buffers to face an unexpected increase in client drawings on their revolving credit limits. Credit card loan balances reached €3 billion at end-December 2023 (including PCS), but undrawn revolving credit limits, which are off-balance sheet commitments, reached an additional €6.5 billion at the same date. Nonetheless, the bank has the legal right to cancel most unused limits in a matter of a few days (and all within two months) and turn the drawn amounts into amortizing loans, an action that was not needed in the bank's history.

Around 30% of the balance sheet was encumbered at year-end 2023 due to the increase of securitisation in the bank's funding mix after the increase of the securitisation warehouse to €1 billion (from €475 million) in November 2023. We expect asset encumbrance to increase to around 40% in the future, as securitization becomes a larger proportion of the bank's funding.

The bank reported a regulatory liquidity coverage ratio of 230% at end-December 2023 (168% at year-end 2022).

Our assigned BCA is ba2, one notch below the Financial Profile of ba1. Similar to its peer monoline issuers, we apply a negative qualitative adjustment of one notch, reflecting the limited business diversification of the bank.

ESG considerations

Advanzia Bank S.A.'s ESG credit impact score is CIS-3

Exhibit 9
ESG credit impact score



Source: Moody's Ratings

Advanzia Bank's **CIS-3** indicates the limited impact of ESG considerations on the current rating, with potential for greater impact over time, mainly due to moderate governance risks. As a credit card lender, Advanzia Bank faces high exposure to social risks, particularly related to treating customers fairly and product pricing. Well-developed frameworks and processes help mitigate but not eliminate these risks.





Source: Moody's Ratings

Environmental

Advanzia has a low exposure to environmental risk because its lending operations are focused on unsecured consumer loans.

Social

Advanzia's faces high social risks related to customer relations, in particular regulatory risks in its various regional markets, and to treating customers fairly from both a conduct and pricing point of view. Regulatory scrutiny and intervention in many of Advanzia Bank's markets increases social risk for the firm, often with financial implications. Societal trends such as digitalisation also strain the business model as do requirements to manage and mitigate potential breaches of data privacy.

Governance

Advanzia's governance risks are moderate. The bank's risk management and risk appetite are prudent and satisfactory, mitigating risks implied by its credit card lending model. Nonetheless, the bank's financial strategy is characterized by fast loan growth, tight capital buffers in light of elevated asset risks and high earnings distribution. Governance risks are stemming from the bank's still modest track record in accessing the unsecured funding markets and demonstrating its ability to diversify funding sources.

ESG Issuer Profile Scores and Credit Impact Scores for the rated entity/transaction are available on Moodys.com. In order to view the latest scores, please click here to go to the landing page for the entity/transaction on MDC and view the ESG Scores section.

Support and structural considerations

Affiliate support

We believe that the probability that Advanzia's shareholders, including its majority shareholder Kistefos, would extend support in case of need is low, resulting in no affiliate support uplift and an Adjusted BCA of ba2, in line with the BCA.

Loss Given Failure (LGF) analysis

Advanzia is subject to the European Union Bank Recovery and Resolution Directive, which is an Operational Resolution Regime. In estimating Loss Given Failure and in line with our standard assumptions, we assume residual TCE of 3% and losses post-failure of 8% of tangible banking assets, a 25% run-off in junior wholesale deposits and a 5% run-off in preferred deposits, and assign a 25% probability to deposits being preferred to senior unsecured debt. In addition, we assume a 10% share of wholesale deposits relative to total deposits, which is our central assumption for banks relying mostly on retail deposits.

Advanzia's deposits and senior unsecured debt are likely to face very low loss given failure because of the loss absorption provided by the volume of senior instruments and the amount of subordination in the form of AT1 and Tier 2 subordinated debt. This results in a two-notch uplift from the Adjusted BCA.

Government support considerations

We expect a low probability of government support for Advanzia's deposits and senior obligations, resulting in no uplift for the deposit and senior unsecured ratings of the bank.

Counterparty Risk Ratings (CRRs)

Advanzia's CRRs are Baa2/Prime-2

The CRR for Advanzia is three notches higher than the Adjusted BCA of ba2, based on the level of subordination to CRR liabilities in the bank's balance sheet, and assuming the volume of such liabilities.

Counterparty Risk (CR) Assessment

Advanzia's CR Assessments are Baa2(cr)/Prime-2(cr)

The long-term CR Assessment is positioned three notches above the Adjusted BCA of ba2, based on the substantial buffer against default provided to the senior counterparty obligations by more junior instruments, such as senior unsecured debt and dated subordinated debt. Because the CR Assessment captures the probability of default on certain senior operational obligations, rather than expected loss, we focus purely on subordination and take no account of the volume of the instrument class.

Rating methodology and scorecard factors

Exhibit 11

Advanzia Bank S.A.

Macro Factors

Weighted Macro Profile Strong	+ 100%							
Factor	Historic Ratio	Initial Score	Expected Trend	Assigned Score	Key driv	er #1	Key dri	ver #2
Solvency								
Asset Risk								
Problem Loans / Gross Loans	8.2%	ba2	\leftrightarrow	b3	Long-ru perform		Unseaso	ned risk
Capital								
Tangible Common Equity / Risk Weighted Assets	16.0%	aa2	\leftrightarrow	ba1	Capital re	tention		
(Basel III - transitional phase-in)								
Profitability								
Net Income / Tangible Assets	2.2%	aa2	\downarrow	a2	Earnings	quality	Expecte	d trend
Combined Solvency Score		a2		ba2				
Liquidity								
Funding Structure								
Market Funds / Tangible Banking Assets	21.1%	baa1	\leftrightarrow	ba2	Deposit o	quality	Expecte	d trend
Liquid Resources								
Liquid Banking Assets / Tangible Banking Assets	33.4%	a2	\leftrightarrow	a3	Asset encu	mbrance		
Combined Liquidity Score		a3		baa3				
Financial Profile				ba1				
Qualitative Adjustments				Adjustment				
Business Diversification				-1				
Opacity and Complexity				0				
Corporate Behavior				0				
Total Qualitative Adjustments				-1				
Sovereign or Affiliate constraint				Aaa				
BCA Scorecard-indicated Outcome - Range				ba1 - ba3				
Assigned BCA				ba2				
Affiliate Support notching				0				
Adjusted BCA				ba2				
Balance Sheet		in	соре	% in-scope	at-fail	uro	% at-f	ailuro
balance sneet			Million)	76 III-scope	(EUR Mi		/0 at-1	aitui e
Other liabilities			146	27.7%	1,33		32.3	3%
Deposits	,	2	,711	65.5%	2,52	1	61.0)%
Preferred deposits		2,	2,440 59.0%		2,318		56.0%	
Junior deposits				6.6%	203		4.9%	
Dated subordinated bank debt			55 1.3%		55		1.3%	
Preference shares (bank)		100		2.4%	100		2.4%	
Equity		1	24	3.0%	124		3.0	%
Total Tangible Banking Assets			136	100.0%	4,13		100.0%	
	e waterfall	De Facto	waterfall	Notching		Assigned	Additional	Preliminary
Instrume	nt Sub-	Instrumer	nt Sub-	De Jure De Fact		LGF	Notching	Rating
volume	+ ordinatio	n volume +	ordination		Guidance	notching	-	Assessmen
subordina	tion s	subordinat	on		vs. Adjusted BCA			

Deposits

Counterparty Risk Rating

Counterparty Risk Assessment

Senior unsecured bank debt

11.7%

11.7%

11.7%

11.7%

11.7%

11.7%

6.8%

6.8%

11.7%

11.7%

11.7%

6.8%

11.7%

11.7%

6.8%

6.8%

2

3

2

3

0

2

3

1

3

3

2

0

0

0

0

baa2

baa3

baa3

baa2 (cr)

Instrument Class	Loss Given Failure notching	Additional I notching	Preliminary Rating Assessment	Government Support notching	Local Currency Rating	Foreign Currency Rating
Counterparty Risk Rating	3	0	baa2	0	Baa2	Baa2
Counterparty Risk Assessment	3	0	baa2 (cr)	0	Baa2(cr)	
Deposits	2	0	baa3	0	Baa3	Baa3
Senior unsecured bank debt	2	0	baa3	0	Baa3	Baa3

^[1] Where dashes are shown for a particular factor (or sub-factor), the score is based on non-public information.

Source: Moody's Ratings

Ratings

Exhibit 12

Category	Moody's Rating
ADVANZIA BANK S.A.	
Outlook	Stable
Counterparty Risk Rating	Baa2/P-2
Bank Deposits	Baa3/P-3
Baseline Credit Assessment	ba2
Adjusted Baseline Credit Assessment	ba2
Counterparty Risk Assessment	Baa2(cr)/P-2(cr)
Issuer Rating	Baa3
Senior Unsecured -Dom Curr	Baa3
ST Issuer Rating	P-3
Source: Moody's Ratings	

Endnotes

- 1 Professional Card Services (PCS).
- 2 The Lagarde legislation is a French consumer protection law on consumer credit and over-indebtedness enacted on 1 July 2010. The law notably aims at protecting French consumers against abusive lending.
- 3 Advanzia's internal analysis using ECB data.

© 2024 Moody's Corporation, Moody's Investors Service, Inc., Moody's Analytics, Inc. and/or their licensors and affiliates (collectively, "MOODY'S"). All rights reserved. CREDIT RATINGS ISSUED BY MOODY'S CREDIT RATINGS AFFILIATES ARE THEIR CURRENT OPINIONS OF THE RELATIVE FUTURE CREDIT RISK OF ENTITIES, CREDIT COMMITMENTS, OR DEBT OR DEBT-LIKE SECURITIES, AND MATERIALS, PRODUCTS, SERVICES AND INFORMATION PUBLISHED OR OTHERWISE MADE AVAILABLE BY MOODY'S (COLLECTIVELY, "MATERIALS") MAY INCLUDE SUCH CURRENT OPINIONS. MOODY'S DEFINES CREDIT RISK AS THE RISK THAT AN ENTITY MAY NOT MEET ITS CONTRACTUAL FINANCIAL OBLIGATIONS AS THEY COME DUE AND ANY ESTIMATED FINANCIAL LOSS IN THE EVENT OF DEFAULT OR IMPAIRMENT. SEE APPLICABLE MOODY'S RATING SYMBOLS AND DEFINITIONS PUBLICATION FOR INFORMATION ON THE TYPES OF CONTRACTUAL FINANCIAL OBLIGATIONS ADDRESSED BY MOODY'S CREDIT RATINGS. CREDIT RATINGS DO NOT ADDRESS ANY OTHER RISK, INCLUDING BUT NOT LIMITED TO: LIQUIDITY RISK, MARKET VALUE RISK, OR PRICE VOLATILITY. CREDIT RATINGS, NON-CREDIT ASSESSMENTS ("ASSESSMENTS"), AND OTHER OPINIONS INCLUDED IN MOODY'S MATERIALS ARE NOT STATEMENTS OF CURRENT OR HISTORICAL FACT. MOODY'S MATERIALS MAY ALSO INCLUDE QUANTITATIVE MODEL-BASED ESTIMATES OF CREDIT RISK AND RELATED OPINIONS OR COMMENTARY PUBLISHED BY MOODY'S ANALYTICS, INC. AND/OR ITS AFFILIATES. MOODY'S CREDIT RATINGS, ASSESSMENTS, OTHER OPINIONS AND MATERIALS DO NOT CONSTITUTE OR PROVIDE INVESTMENT OR FINANCIAL ADVICE, AND MOODY'S CREDIT RATINGS, ASSESSMENTS, OTHER OPINIONS AND MATERIALS ARE NOT AND DO NOT PROVIDE RECOMMENDATIONS TO PURCHASE, SELL, OR HOLD PARTICULAR SECURITIES. MOODY'S CREDIT RATINGS, ASSESSMENTS, OTHER OPINIONS AND MATERIALS DO NOT COMMENT ON THE SUITABILITY OF AN INVESTMENT FOR ANY PARTICULAR INVESTOR. MOODY'S ISSUES ITS CREDIT RATINGS, ASSESSMENTS AND OTHER OPINIONS AND PUBLISHES OR OTHERWISE MAKES AVAILABLE ITS MATERIALS WITH THE EXPECTATION AND UNDERSTANDING THAT EACH INVESTOR WILL, WITH DUE CARE, MAKE ITS OWN STUDY AND EVALUATION OF EACH SECURITY THAT IS UNDER CONSIDERATION FOR PURCHASE, HOLDING, OR SALE.

MOODY'S CREDIT RATINGS, ASSESSMENTS, OTHER OPINIONS, AND MATERIALS ARE NOT INTENDED FOR USE BY RETAIL INVESTORS AND IT WOULD BE RECKLESS AND INAPPROPRIATE FOR RETAIL INVESTORS TO USE MOODY'S CREDIT RATINGS, ASSESSMENTS, OTHER OPINIONS OR MATERIALS WHEN MAKING AN INVESTMENT DECISION. IF IN DOUBT YOU SHOULD CONTACT YOUR FINANCIAL OR OTHER PROFESSIONAL ADVISER.

ALL INFORMATION CONTAINED HEREIN IS PROTECTED BY LAW, INCLUDING BUT NOT LIMITED TO, COPYRIGHT LAW, AND NONE OF SUCH INFORMATION MAY BE COPIED OR OTHERWISE REPRODUCED, REPACKAGED, FURTHER TRANSMITTED, TRANSFERRED, DISSEMINATED, REDISTRIBUTED OR RESOLD, OR STORED FOR SUBSEQUENT USE FOR ANY SUCH PURPOSE, IN WHOLE OR IN PART, IN ANY FORM OR MANNER OR BY ANY MEANS WHATSOEVER, BY ANY PERSON WITHOUT MOODY'S PRIOR WRITTEN CONSENT. FOR CLARITY, NO INFORMATION CONTAINED HEREIN MAY BE USED TO DEVELOP, IMPROVE, TRAIN OR RETRAIN ANY SOFTWARE PROGRAM OR DATABASE, INCLUDING, BUT NOT LIMITED TO, FOR ANY ARTIFICIAL INTELLIGENCE, MACHINE LEARNING OR NATURAL LANGUAGE PROCESSING SOFTWARE, ALGORITHM, METHODOLOGY AND/OR MODEL.

MOODY'S CREDIT RATINGS, ASSESSMENTS, OTHER OPINIONS AND MATERIALS ARE NOT INTENDED FOR USE BY ANY PERSON AS A BENCHMARK AS THAT TERM IS DEFINED FOR REGULATORY PURPOSES AND MUST NOT BE USED IN ANY WAY THAT COULD RESULT IN THEM BEING CONSIDERED A BENCHMARK.

All information contained herein is obtained by MOODY'S from sources believed by it to be accurate and reliable. Because of the possibility of human or mechanical error as well as other factors, however, all information contained herein is provided "AS IS" without warranty of any kind. MOODY'S adopts all necessary measures so that the information it uses in assigning a credit rating is of sufficient quality and from sources MOODY'S considers to be reliable including, when appropriate, independent third-party sources. However, MOODY'S is not an auditor and cannot in every instance independently verify or validate information received in the credit rating process or in preparing its Materials.

To the extent permitted by law, MOODY'S and its directors, officers, employees, agents, representatives, licensors and suppliers disclaim liability to any person or entity for any indirect, special, consequential, or incidental losses or damages whatsoever arising from or in connection with the information contained herein or the use of or inability to use any such information, even if MOODY'S or any of its directors, officers, employees, agents, representatives, licensors or suppliers is advised in advance of the possibility of such losses or damages, including but not limited to: (a) any loss of present or prospective profits or (b) any loss or damage arising where the relevant financial instrument is not the subject of a particular credit rating assigned by MOODY'S.

To the extent permitted by law, MOODY'S and its directors, officers, employees, agents, representatives, licensors and suppliers disclaim liability for any direct or compensatory losses or damages caused to any person or entity, including but not limited to by any negligence (but excluding fraud, willful misconduct or any other type of liability that, for the avoidance of doubt, by law cannot be excluded) on the part of, or any contingency within or beyond the control of, MOODY'S or any of its directors, officers, employees, agents, representatives, licensors or suppliers, arising from or in connection with the information contained herein or the use of or inability to use any such information.

NO WARRANTY, EXPRESS OR IMPLIED, AS TO THE ACCURACY, TIMELINESS, COMPLETENESS, MERCHANTABILITY OR FITNESS FOR ANY PARTICULAR PURPOSE OF ANY CREDIT RATING, ASSESSMENT, OTHER OPINION OR INFORMATION IS GIVEN OR MADE BY MOODY'S IN ANY FORM OR MANNER WHATSOEVER.

Moody's Investors Service, Inc., a wholly-owned credit rating agency subsidiary of Moody's Corporation ("MCO"), hereby discloses that most issuers of debt securities (including corporate and municipal bonds, debentures, notes and commercial paper) and preferred stock rated by Moody's Investors Service, Inc. have, prior to assignment of any credit rating, agreed to pay to Moody's Investors Service, Inc. for credit ratings opinions and services rendered by it. MCO and Moody's Investors Service also maintain policies and procedures to address the independence of Moody's Investors Service credit ratings and credit rating processes. Information regarding certain affiliations that may exist between directors of MCO and rated entities, and between entities who hold credit ratings from Moody's Investors Service, Inc. and have also publicly reported to the SEC an ownership interest in MCO of more than 5%, is posted annually at www.moodys.com under the heading "Investor Relations — Corporate Governance — Charter Documents - Director and Shareholder Affiliation Policy"

Moody's SF Japan K.K., Moody's Local AR Agente de Calificación de Riesgo S.A., Moody's Local BR Agência de Classificação de Risco LTDA, Moody's Local MX S.A. de C.V, I.C.V., Moody's Local PE Clasificadora de Riesgo S.A., and Moody's Local PA Calificadora de Riesgo S.A. (collectively, the "Moody's Non-NRSRO CRAs") are all indirectly wholly-owned credit rating agency subsidiaries of MCO. None of the Moody's Non-NRSRO CRAs is a Nationally Recognized Statistical Rating Organization.

Additional terms for Australia only: Any publication into Australia of this document is pursuant to the Australian Financial Services License of MOODY'S affiliate, Moody's Investors Service Pty Limited ABN 61 003 399 657AFSL 336969 and/or Moody's Analytics Australia Pty Ltd ABN 94 105 136 972 AFSL 383569 (as applicable). This document is intended to be provided only to "wholesale clients" within the meaning of section 761G of the Corporations Act 2001. By continuing to access this document from within Australia, you represent to MOODY'S that you are, or are accessing the document as a representative of, a "wholesale client" and that neither you nor the entity you represent will directly or indirectly disseminate this document or its contents to "retail clients" within the meaning of section 761G of the Corporations Act 2001. MOODY'S credit rating is an opinion as to the creditworthiness of a debt obligation of the issuer, not on the equity securities of the issuer or any form of security that is available to retail investors.

Additional terms for India only: Moody's credit ratings, Assessments, other opinions and Materials are not intended to be and shall not be relied upon or used by any users located in India in relation to securities listed or proposed to be listed on Indian stock exchanges.

Additional terms with respect to Second Party Opinions (as defined in Moody's Investors Service Rating Symbols and Definitions): Please note that a Second Party Opinion ("SPO") is not a "credit rating". The issuance of SPOs is not a regulated activity in many jurisdictions, including Singapore. JAPAN: In Japan, development and provision of SPOs fall under the category of "Ancillary Businesses", not "Credit Rating Business", and are not subject to the regulations applicable to "Credit Rating Business" under the Financial Instruments and Exchange Act of Japan and its relevant regulation. PRC: Any SPO: (1) does not constitute a PRC Green Bond Assessment as defined under any relevant PRC laws or regulations; (2) cannot be included in any registration statement, offering circular, prospectus or any other documents submitted to the PRC regulatory authorities or otherwise used to satisfy any PRC regulatory disclosure requirement; and (3) cannot be used within the PRC for any regulatory purpose or for any other purpose which is not permitted under relevant PRC laws or regulations. For the purposes of this disclaimer, "PRC" refers to the mainland of the People's Republic of China, excluding Hong Kong, Macau and Taiwan.

REPORT NUMBER

1406082

CLIENT SERVICES

 Americas
 1-212-553-1653

 Asia Pacific
 852-3551-3077

 Japan
 81-3-5408-4100

 EMEA
 44-20-7772-5454

